MB40 — LED 40 mm x 80 mm



LIGH7FORMS

Curves

Features

Six Diameter Options: 900 mm 1200 mm 1500 mm 1800 mm 2400 mm 3000 mm

Direct/Indirect, Direct or Indirect Distribution

Three Standard Output Options

RGB+W Options

Remote DALI, DMX, 10V or Wireless

Dimming Down to 0%

Aluminium, White, Black, Bronze or Custom RAL Finish



The MoonBand 40 — the narrowest profile in the series — is available in six standard diameters, with three output options plus an RGB+W variant.

Offering a choice of direct, indirect, or direct/indirect light distribution,

the MoonBand 40 delivers flexibility for a range of applications. All

drivers, sensors and emergency are REMOTE.



Photometry and additional documentation at: LightForms.com/products/all/moonband-40/

LightForms.com Page 1 Europe@ LightForms.com Asia@ LightForms.com Manchester@ LightForms.com

© 2025 Light Forms Ltd

Specifications subject to change without notice.

Product Options

Mounting Options

Vertical Suspension Surface Mount Rod Suspension Central Suspension

Shape Options

Round Square Soft Square Obround

Sizes

900mm diameter 1200mm diameter 1500mm diameter 1800mm diameter 2400mm diameter 3000mm diameter

CRI Options

80CRI 90CRI

CCT Options

2700K			
3000K			
3500K			
4000K			
6500K			

Control Options

Non Dimmable DALI 1-10V DMX Wireless

Direct Output Options @ 80CRI 4000K

Minimum (10W) - 613lm/m Low (14W) - 912lm/m Medium (25W) - 1621lm/m Tune Low Tune Med RGBW

In-Direct Output Options @ 80CRI 4000K

Minimum(10W) -Low(14W) -Medium(25W) -Tune Low Tune Med RGBW

697lm/m 1036m/m 1843lm/m

Lens Options

Diffuse Flush Prismatic Flush

Additions (All Remote)

DALI motion sensor Standard motion Sensor BASIC 3 hour emergency DALI 3 hour emergency

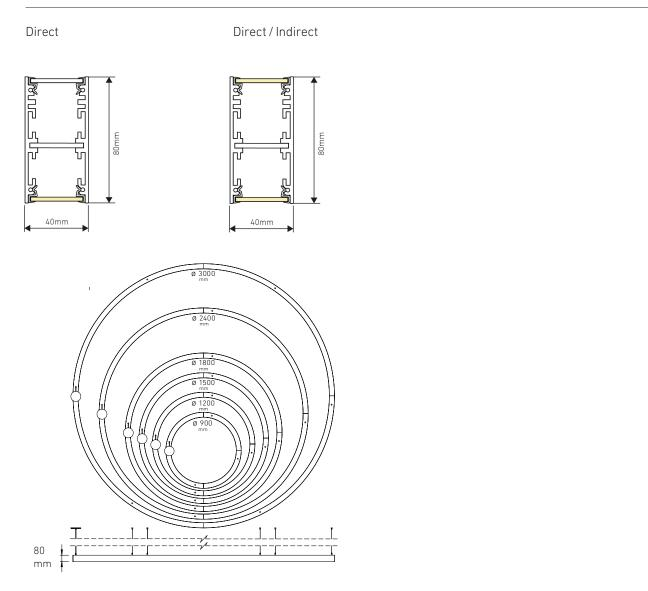
LIGHTFORMS

LightForms.com Page 2 Asia@ LightForms.com Manchester@ LightForms.com

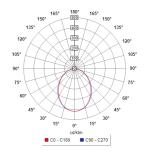
LIGH7 FORMS

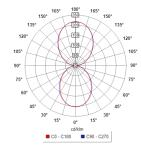
MB40 40 mm x 80 mm

Dimensions



Distribution





LightForms.com Page 3 Europe@ LightForms.com Asia@ LightForms.com Manchester@ LightForms.com

Moonband 40

LIGH7 FORMS

Body Colours

900	05 Jet Black	7022	Umbra Grey
901	10 Pure White	7023	Concrete Grey
100	01 Beige	7024	Graphite Grey
100	02 Sand Yellow	7026	Granite Grey
100	07 Daffodil yellow	7030	Stone Grey
103	34 Pastel Yellow	7032	Pebble Grey
103	35 Pearl Beige	7035	Light Grey
200	-	7037	Dusty Grey
302	11 Brown Red	7043	Traffic Grey B
302	12 Beige Red	7047	Telegrey 4
400	02 Red Violet	7048	Pearl Mouse Grey
500	01 Green Blue	8004	Copper Brown
500	02 Ultramarine Blue	8015	Chestnut Brown
500	08 Grey Blue	8019	Grey Brown
500	09 Azure Blue	8025	Pale Brown
501	11 Steel Blue	9001	Cream
501	12 Light Blue	9002	Grey White
501	13 Cobalt Blue	9003	Signal White
502	25 Pearl Gentian Blue	9004	Signal Black
600	00 Patina Green	9006	White Aluminium
700)9 green Grey	9007	Grey Aluminium
701	10 Tarpaulin Grey	9011	Graphite Black
701	12 Basalt Grey	9016	Traffic White
701	16 Anthracite Grey	9017	Traffic Black
702	21 Black Grey		

Light Forms also o°ers an extenisve range of premium finishes, including specilist metalic finishes.



YW387I Ordos Sable



Y2205I Golden Splendour



For full details and links to the Interpon powder range, click here.

Y2M30I

Dark Bronze



M3000I Nickel Metallic



Metallic Fine Texture



YX355F Mars Sable



EW002E Aluminium Metallic Gloss



YW255F Golden Beach



Y2214F Anodic Bronze

LightForms.com Page 4 Europe@ LightForms.com Asia@ LightForms.com Manchester@ LightForms.com

Specifications subject to change without notice.

RW4041

Copper Coarse

```
MB40 - Moonband 40 SPEC RF
```

Housing

100% recyclable, extruded architectural grade aluminium with minimum 2mm thickness.

Weight

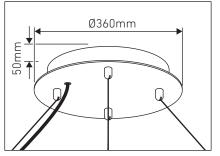
Approximately 5087-16956 grams per unit. Weight may vary depending on mounting and other options.

Operating temperature

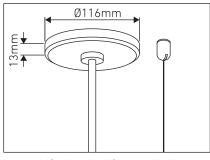
Luminaire MUST be installed and operated ONLY in dry or damp environments where the ambient temperature ranges from -20°C to 50°C. Luminaire operation in environments outside this temperature range voids the warranty AND may damage the product or adversely impact lamp life, lumen output and colour consistency.

Suspension mount canopy options

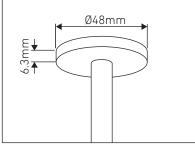
Number of suspension points may vary depending on size.



CS - Central Suspended



VS -Vertical Suspended



RD -Rod Suspended

*Length to be confirmed by site, not adjustable on site

LightForms.com Page 5 Europe@ LightForms.com Asia@ LightForms.com Manchester@ LightForms.com

Manufacturing & certification

Products are manufactured in and comply with the health, safety and environmental protection standards of the respective region in which they are sold.

United Kingdom

Warranty

5-year limited warranty.





LIGHTFORMS

Europe

Greater India and Middle East

© 2025 Light Forms Ltd

MB40 - Moonband 40 - SPEC RF